

Sample 627-121323-106

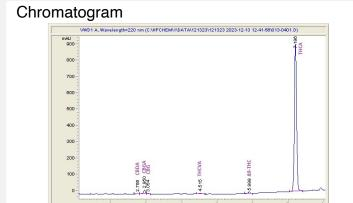
Apple Slaps

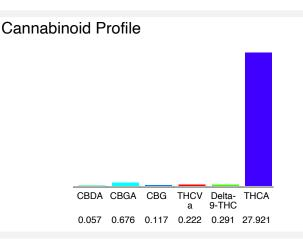
Batch/Lot # 88532

Sample Submitted: 01-24-2024; Report Date: 01-24-2024

Apple Slaps Plant Material: Hemp Flower

Batch/Lot # 88532





Cannabinoid Profile by HPLC

0.29%

Delta-9-THC

0.00%

CBD

29.28%


Total Cannabinoids

Cannabinoid	% wt	mg/g
CBDA	0.057	0.57
CBGA	0.676	6.76
CBG	0.117	1.17
THCVa	0.222	2.22
Delta-9-THC	0.291	2.91
THCA	27.92	279.21
Total Cannabinoids	29.28	292.8
Calculated Total THC	24.78	247.78
Calculated CBD Yield	0.05	0.50
Colorieta d Tatal THO - Dalta O THO - 0.077 * THO		

Calculated Total THC = Delta-9-THC + 0.877 * THCA Calculated Maximum CBD Yield = CBD + 0.877 * CBDA

Marin Analytics, LLC 250 Bel Marin Keys Blvd, Suite D4 Novato, CA 94949

833-321-TEST / info@marinanalytics.com



Mike Clemmons Lab Manager



Sample 627-121123-100

Wizard Trees

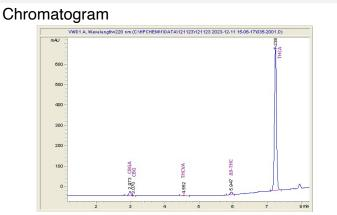
Batch/Lot # 88534

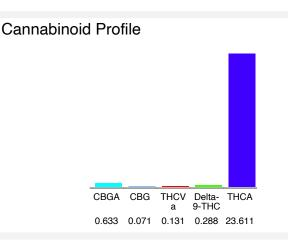
Sample Submitted: 01-24-2024; Report Date: 01-24-2024

Wizard Trees

Plant Material: Hemp Flower

Batch/Lot # 88534





Cannabinoid Profile by HPLC

0.29%

Delta-9-THC

0.00%

CBD

Cannabinoid	% wt	mg/g
CBGA	0.633	6.33
CBG	0.071	0.71
THCVa	0.131	1.31
Delta-9-THC	0.288	2.88
THCA	23.61	236.11
Total Cannabinoids	24.73	247.3
Calculated Total THC	20.99	209.95
Calculated CBD Yield	0.00	0.00
0 1 1 1 1 7 1 7 10 0 0 11 0 7 10 0		

Calculated Total THC = Delta-9-THC + 0.877 * THCA Calculated Maximum CBD Yield = CBD + 0.877 * CBDA

24.73%

Total Cannabinoids

Marin Analytics, LLC 250 Bel Marin Keys Blvd, Suite D4 Novato, CA 94949

833-321-TEST / info@marinanalytics.com



Mike Clemmons Lab Manager



Sample 627-121123-101

Yoda Candy

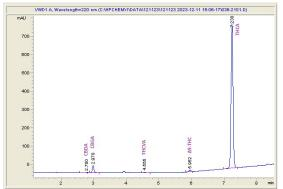
Batch/Lot # 88535

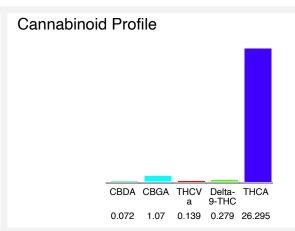
Sample Submitted: 01-24-2024; Report Date: 01-24-2024

Yoda Candy Plant Material: Hemp Flower

Batch/Lot # 88535







Cannabinoid Profile by HPLC

0.28%

Delta-9-THC

0.00%

CBD

Cannabinoid	% wt	mg/g
CBDA	0.072	0.72
CBGA	1.07	10.7
THCVa	0.139	1.39
Delta-9-THC	0.279	2.79
THCA	26.3	262.95
Total Cannabinoids	27.86	278.6
Calculated Total THC	23.34	233.40
Calculated CBD Yield	0.06	0.63
0		

Calculated Total THC = Delta-9-THC + 0.877 * THCA Calculated Maximum CBD Yield = CBD + 0.877 * CBDA

27.86%

Total Cannabinoids

Marin Analytics, LLC 250 Bel Marin Keys Blvd, Suite D4 Novato, CA 94949

833-321-TEST / info@marinanalytics.com



Mike Clemmons Lab Manager



Sample 627-121123-102

White Miso

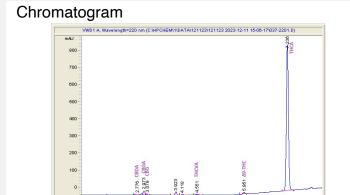
Batch/Lot # 88533

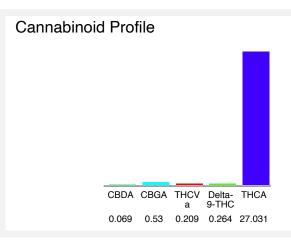
Sample Submitted: 01-24-2024; Report Date: 01-24-2024

White Miso

Plant Material: Hemp Flower

Batch/Lot # 88533





Cannabinoid Profile by HPLC

0.26%

Delta-9-THC

0.00%

CBD

Cannabinoid	% wt	mg/g	
CBDA	0.069	0.69	
CBGA	0.53	5.3	
THCVa	0.209	2.09	
Delta-9-THC	0.264	2.64	
THCA	27.03	270.31	
Total Cannabinoids	28.10	281.0	
Calculated Total THC	23.97	239.70	
Calculated CBD Yield	0.06	0.61	
Calculated Total THC = Delta-9-THC + 0.877 * THCA			

Calculated Maximum CBD Yield = CBD + 0.877 * CBDA

28.10%

Total Cannabinoids

Marin Analytics, LLC 250 Bel Marin Keys Blvd, Suite D4 Novato, CA 94949

833-321-TEST / info@marinanalytics.com



Mike Clemmons Lab Manager